California Influenza and Other Respiratory Disease Surveillance for Week 8 (February 19-25, 2012)

Note: This report includes data from many different sources of influenza surveillance, including syndromic surveillance, laboratory surveillance, and mandatory reporting of influenza deaths for cases ages 0-64 years. The information contained in this report should be viewed as a "snapshot" of influenza activity for each surveillance week, and should not be considered as population-based data or representative of all California public health jurisdictions.

In Week 8, the geographic distribution of influenza in California remained "widespread*." Influenza

Report Highlights

- Outpatient influenza-like illness (ILI) was up 0.4% in Week 8 (2.3%) compared to Week 7 (1.9%).
- Of 2287 specimens tested during Week 8,
 - o 467 (20.4%) were positive for influenza; of these
 - 36 (7.7%) were influenza B and
 - 431 (92.3%) were influenza A.
 - 94 (21.8%) were subtyped as seasonal A (H3),
 - 45 (10.4%) were subtyped as 2009 A (H1), and
 - 292 (67.7%) were not subtyped.
- No resistance to neuraminidase inhibitors has been identified in 44 influenza isolates tested during the 2011-2012 influenza season.
- Forty-five specimens from California residents have been strain-typed this season; all but four influenza B strains match the 2011-12 influenza vaccine.
- No laboratory-confirmed influenza-associated deaths among persons less than 65 years was reported in week 8.
- No suspected or confirmed influenza A (H3N2)v [variant influenza A (H3N2), formerly called swine-origin triple reassortant A (H3N2)] have been detected in California.

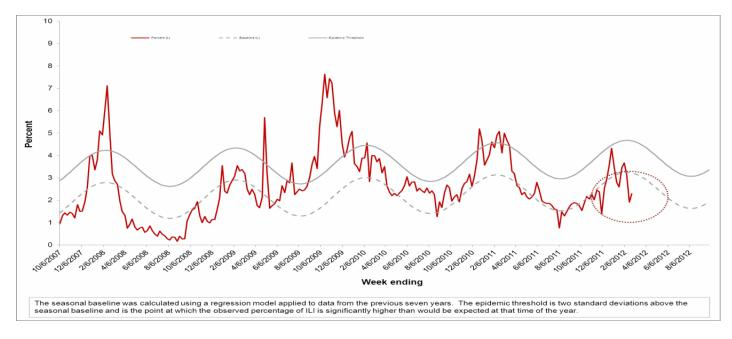
*For the Centers for Disease Control and Prevention (CDC) definitions of influenza geographic distribution, please go to the <u>CDC Influenza page (http://www.cdc.gov/flu/weekly/overview.htm)</u>.

A. Syndromic Surveillance Update

1. CDC Influenza Sentinel Providers

A total of 79 (39.9%) out of 198 enrolled sentinel providers have reported data for Week 8. Based on available data, the percentage of ILI visits for Week 8 (2.3%) is below baseline (Figure 1).

Figure 1. Percentage of Influenza-like Illness Visits Among Patients Seen by California Sentinel Providers, 2007– 2012



2. Kaiser Permanente Hospitalization Data ("Flu Admissions")

The percentage of Kaiser Permanente hospitalizations for pneumonia and influenza in Northern California increased in Week 8 (7.2%) compared to Week 7 (6.9%).

B. Laboratory Update

1. Respiratory Laboratory Network (RLN) and Sentinel Laboratory Surveillance Results

The percentage of influenza detections in the RLN and sentinel laboratories continued an upward trend that started in week 3, with an increase of 4.0% in Week 8 (20.4%) compared to Week 7 (16.4%), (Figure 2). Of 2287 specimens tested by the RLN and sentinel laboratories, 36 (1.6%) were positive for influenza B and 431 (18.8%) were positive for influenza A (Figure 3). Of the 431 specimens that tested positive for influenza A, 94 (21.8%) were subtyped as seasonal A (H3), 45 (10.4%) were subtyped as 2009 A (H1), and 292 (67.7%) were not subtyped. The influenza-positive specimens were reported statewide.

To date for the 2011-2012 season, of 27,627 specimens tested, 2173 (7.9%) were positive for influenza; of these, 206 (9.5%) were influenza B and 1967 (90.5%) were influenza A. Of the 1967 specimens that tested positive for influenza A, 455 (23.1%) were subtyped as seasonal A (H3), 215 (10.9%) were subtyped as 2009 A (H1), and 1297 (65.9%) had no further subtyping performed.

Neither the RLN nor California Department of Public Health Viral and Rickettsial Disease Laboratory (CDPH- VRDL) have identified any influenza viruses by polymerase chain reaction (PCR) typing or subtyping that are suggestive of the influenza A (H3N2)v infection.

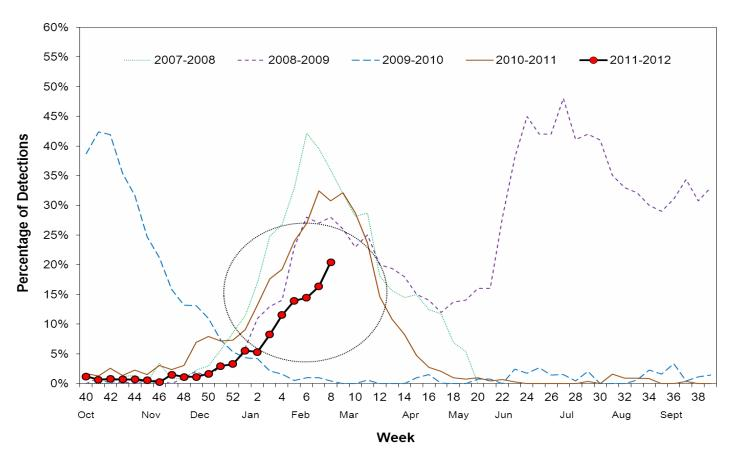


Figure 2. Percentage of Influenza Detections in Respiratory Laboratory Network and Sentinel Laboratories, 2007–2012

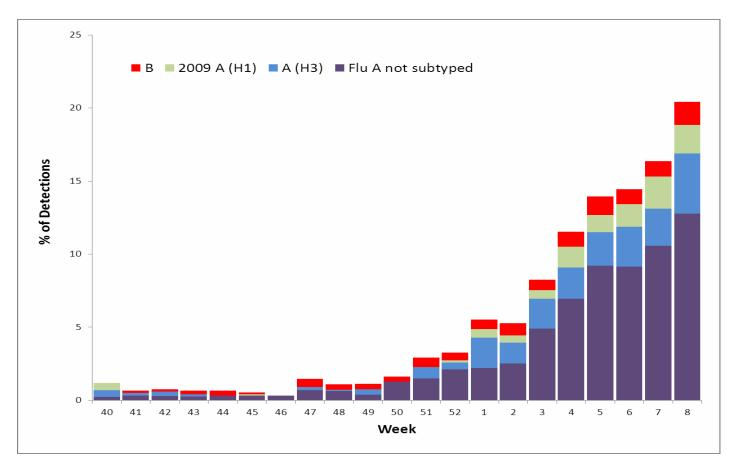
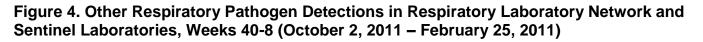
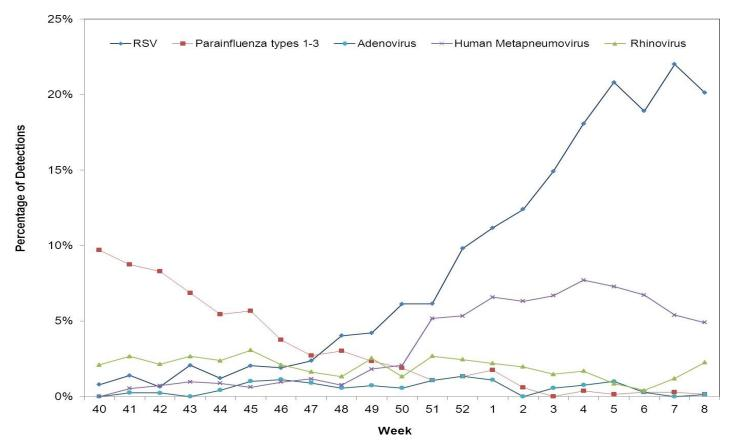


Figure 3. Percentage of Influenza Types and Subtypes in Respiratory Laboratory Network and Sentinel Laboratories, 2011–2012

The proportion of respiratory syncytial virus (RSV) detections decreased in Week 8 (20.1%, compared to 22.0% in Week 7). The proportion of human metapneumovirus (hMPV) detections continued to decrease in Week 8 (4.9%) compared to Week 7 (5.4%), (Figure 4).





2. Antiviral Resistance Testing (AVR)

CDPH-VRDL has tested 44 influenza specimens to date during the 2011-2012 influenza season; all have been sensitive to neuraminidase inhibitors (Table 1).

Table 1. Number of Specimens Tested for Antiviral Resistance

Influenza Strain	Neuraminidase Inhibitors Resistance
Influenza A (2009 H1N1)	0/15
Influenza A (H3N2)	0/29

3. Influenza Virus Strain Characterization

Forty-five California specimens have been strain-typed to date during the 2011-2012 influenza season; all but four matched with components of the 2011-2012 vaccine for the Northern Hemisphere (Table 2).

Table 2. Influenza Virus Antigenic Characterization for the 2011-12 Season

Influenza Strain	Total (N=45)
Influenza A	33
A/Perth/16/2009-like (H3N2)*	28
A/California/07/2009-like (H1N1)*	5
Influenza B	12
B/Brisbane/60/2008-like*	8
B/Wisconsin/01/2010-like	4

*Matches components of the 2011-12 Northern Hemisphere influenza vaccine

C. Laboratory-confirmed Fatal Case Reports

CDPH received no report of an influenza-associated death among persons 0-64 years in week 8. To date during the 2011-2012 influenza season, CDPH has received six reports of influenza-associated deaths among cases less than 65 years old; two were among children 0-17 years and four were among adults 18-64 years.

D. Influenza-associated Outbreaks

CDPH received three reports of laboratory-confirmed influenza outbreaks in week 8; one at a congregate living facility in the central region that was associated with influenza A (H3) and one each at a congregate living facility and school in the San Francisco bay area region that were associated with influenza A (no subtyping performed).

For questions regarding influenza surveillance and reporting in California, please email <u>InfluenzaSurveillance@cdph.ca.gov</u>. This account is monitored daily by several epidemiologists.

For more information regarding the different influenza surveillance data sources, please visit the <u>CDPH Influenza Surveillance Program</u> at https://www.cdph.ca.gov/Programs/CID/DCDC/Pages/Immunization/Flu-Reports.aspx

To obtain additional information regarding influenza, please visit the <u>CDPH influenza website</u> at https://www.cdph.ca.gov/Programs/CID/DCDC/Pages/Immunization/Influenza.aspx.

A copy of the case report form for reporting any laboratory-confirmed influenza case that was either admitted to the ICU or died can be downloaded from the <u>Severe Influenza Case History Form Link</u> at https://www.cdph.ca.gov/CDPH%20Document%20Library/ControlledForms/cdph9070.pdf.