California Influenza and Other Respiratory Disease Surveillance for Week 13 (March 25 - 31, 2012)

Note: This report includes data from many different sources of influenza surveillance, including syndromic surveillance, laboratory surveillance, and mandatory reporting of influenza deaths for cases ages 0-64 years. The information contained in this report should be viewed as a "snapshot" of influenza activity for each surveillance week, and should not be considered as population-based data or representative of all California public health jurisdictions.

In week 13, the geographic distribution of influenza in California remained "widespread*."

Influenza Report Highlights

- Outpatient influenza-like illness (ILI) was up 0.3% in week 13 (3.1%) compared to week 12 (2.8%).
- Of 1636 specimens tested during week 13,
 - 530 (32.4%) were positive for influenza; of these
 - 127 (24.0%) were influenza B and
 - 403 (76.0%) were influenza A.
 - 26 (6.5%) were subtyped as 2009 A (H1),
 - 101 (25.1%) were subtyped as seasonal A (H3), and
 - 276 (68.5%) were not subtyped.
- No resistance to neuraminidase inhibitors has been identified in 78 influenza isolates tested during the 2011-2012 influenza season.
- Eighty-two specimens from California residents have been strain-typed this season; all but eight influenza B strains match the 2011-12 influenza vaccine.
- Six laboratory-confirmed influenza-associated deaths among persons less than 65 years were reported in week 12.
- No suspected or confirmed influenza A (H3N2)v [variant influenza A (H3N2), formerly called swine-origin triple reassortant A (H3N2)] has been detected in California.

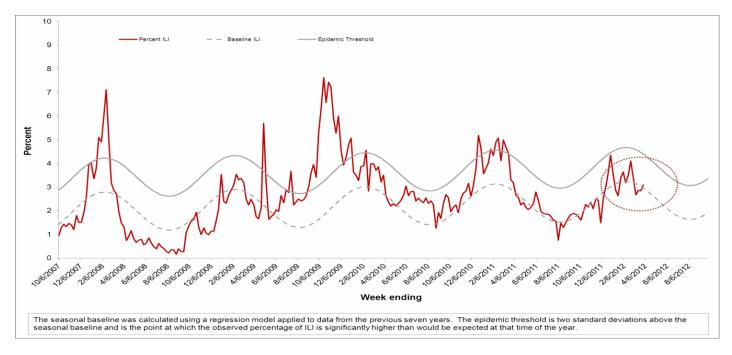
*For the Centers for Disease Control and Prevention (CDC) definitions of influenza geographic distribution, please go to the <u>CDC Influenza page (http://www.cdc.gov/flu/weekly/overview.htm)</u>.

A. Syndromic Surveillance Update

1. CDC Influenza Sentinel Providers

A total of 76 (38.4%) out of 198 enrolled sentinel providers have reported data for week 13. Based on available data, the percentage of ILI visits for week 13 (3.1%) was just above baseline (Figure 1).

Figure 1. Percentage of Influenza-like Illness Visits Among Patients Seen by California Sentinel Providers, 2007– 2012



2. Kaiser Permanente Hospitalization Data ("Flu Admissions")

The percentage of Kaiser Permanente hospitalizations for pneumonia and influenza in Northern California increased in week 13 (6.8%) compared to week 12 (5.8%).

B. Laboratory Update

1. Respiratory Laboratory Network (RLN) and Sentinel Laboratory Surveillance Results

The percentage of influenza detections in the RLN and sentinel laboratories increased in week 13 (32.4%) compared to week 12 (28.1%), (Figure 2). Of 1636 specimens tested by the RLN and sentinel laboratories, 127 (7.8%) were positive for influenza B and 403 (24.6%) were positive for influenza A (Figure 3). Of the 403 specimens that tested positive for influenza A, 26 (6.5%) were subtyped as 2009 A (H1), 101 (25.0%) were subtyped as seasonal A (H3), and 276 (68.5%) had no further subtyping performed. The influenza-positive specimens were reported statewide.

To date for the 2011-2012 season, of 39,672 specimens tested, 5306 (13.4%) were positive for influenza; of these, 650 (12.3%) were influenza B and 4656 (87.7%) were influenza A. Of the 4656 specimens that tested positive for influenza A, 458 (9.8%) were subtyped as 2009 A (H1), 1057 (22.7%) were subtyped as seasonal A (H3), and 3141 (67.5%) had no further subtyping performed.

Neither the RLN nor the California Department of Public Health Viral and Rickettsial Disease Laboratory (CDPH- VRDL) have identified any influenza viruses by polymerase chain reaction (PCR) typing or subtyping that are suggestive of the influenza A (H3N2)v infection.

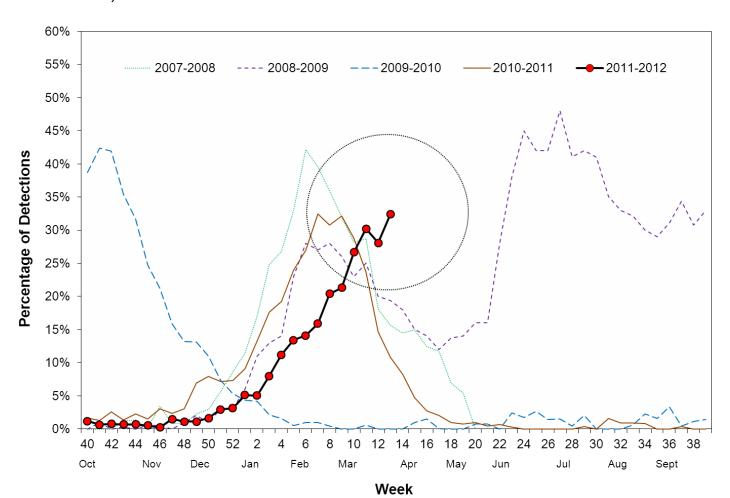
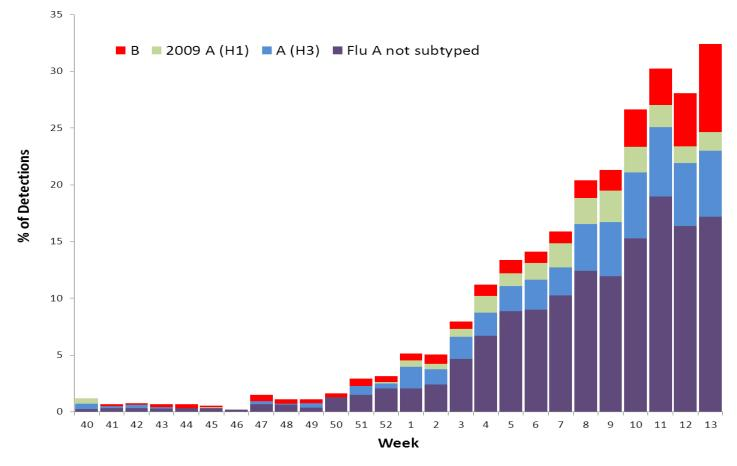
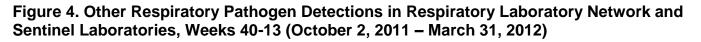


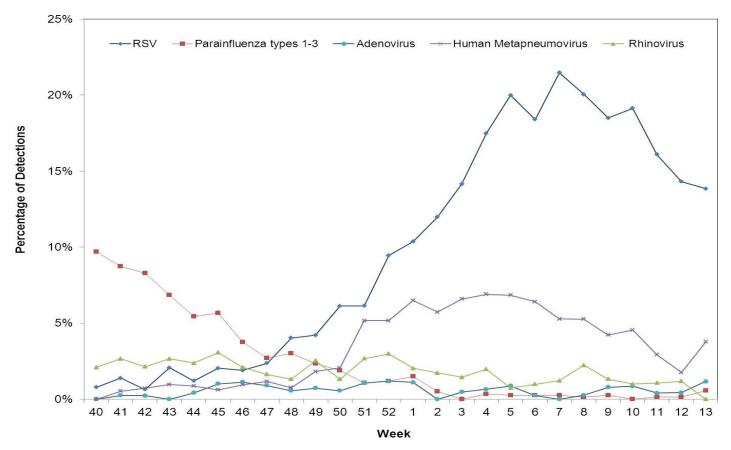
Figure 2. Percentage of Influenza Detections in Respiratory Laboratory Network and Sentinel Laboratories, 2007–2012

Figure 3. Percentage of Influenza Types and Subtypes in Respiratory Laboratory Network and Sentinel Laboratories, 2011–2012



The proportion of respiratory syncytial virus (RSV) detections continued to decrease in week 13 (13.8%, compared to 14.3% in week 12), (Figure 4).





2. Antiviral Resistance Testing (AVR)

CDPH-VRDL has tested 78 influenza specimens for antiviral resistance to date during the 2011-2012 influenza season; all have been sensitive to neuraminidase inhibitors (Table 1).

Table 1. Number of Specimens Tested for Antiviral Resistance

Influenza Strain	Neuraminidase Inhibitors Resistance
Influenza A (2009 H1N1)	0/26
Influenza A (H3N2)	0/52

3. Influenza Virus Strain Characterization

Eighty-two California specimens have been strain-typed to date during the 2011-2012 influenza season; all but eight matched with components of the 2011-2012 vaccine for the Northern Hemisphere (Table 2).

Table 2. Influenza Virus Antigenic Characterization for the 2011-12 Season

Influenza Strain	Total (N=82)
Influenza A	62
A/Perth/16/2009-like (H3N2)*	42
A/California/07/2009-like (H1N1)*	20
Influenza B	20
B/Brisbane/60/2008-like*	12
B/Wisconsin/01/2010-like	8

*Matches components of the 2011-12 Northern Hemisphere influenza vaccine

C. Laboratory-confirmed Fatal Case Reports

CDPH received six reports of influenza-associated deaths among persons less than 65 years old in week 13; one was in a child age 0-4 years and 5 were in adults age 29-58 years. To date during the 2011-2012 influenza season, CDPH has received 20 reports of influenza-associated deaths among persons less than 65 years old; 4 were among children 0-17 years and 16 were among adults 18-64 years.

D. Influenza-associated Outbreaks

CDPH received four reports of laboratory-confirmed influenza outbreaks in week 13; two were in schools and two were in congregate living facilities. Of the four outbreaks, one was associated with influenza A (H3), one was associated with influenza A where subtyping was not performed and two were associated with influenza where the type was not provided.

For questions regarding influenza surveillance and reporting in California, please email <u>InfluenzaSurveillance@cdph.ca.gov</u>. This account is monitored daily by several epidemiologists.

For more information regarding the different influenza surveillance data sources, please visit the <u>CDPH Influenza Surveillance Program</u> at https://www.cdph.ca.gov/Programs/CID/DCDC/Pages/Immunization/Flu-Reports.aspx

To obtain additional information regarding influenza, please visit the <u>CDPH influenza website</u> at https://www.cdph.ca.gov/Programs/CID/DCDC/Pages/Immunization/Influenza.aspx.

A copy of the case report form for reporting any laboratory-confirmed influenza case that was either admitted to the ICU or died can be downloaded from the <u>Severe Influenza Case History Form Link</u> at https://www.cdph.ca.gov/CDPH%20Document%20Library/ControlledForms/cdph9070.pdf.