



# California Department of Public Health Influenza Surveillance Program

# California Influenza and Other Respiratory Disease Surveillance for Week 42 (October 13, 2013 to October 19, 2013)

Note: This report includes data from many different sources of influenza surveillance, including syndromic surveillance, laboratory surveillance, and mandatory reporting of influenza deaths for cases ages 0-64 years. The information contained in this report should be viewed as a "snapshot" of influenza activity for each surveillance week, and should not be considered as population-based data or representative of all California public health jurisdictions.

# Overall influenza activity in California during Week 42 was "sporadic\*."

# Influenza Report Highlights

- Outpatient influenza-like illness (ILI) increased in Week 42 (1.0%) compared to Week 41 (0.8%).
- Of 707 specimens tested during Week 42,
  - 12 (1.7%) were positive for influenza virus; of these
    - 0 (0.0%) were influenza B and
    - 12 (100.0%) were influenza A
      - 3 (25.0%) were subtyped as seasonal A (H3)
      - 3 (25.0%) was subtyped as 2009 A (H1)
      - 6 (50.0%) were not subtyped
- The California Department of Public Health Viral and Rickettsial Disease Laboratory (CDPH-VRDL) has not tested influenza isolates for antiviral resistance to date.
- The Centers for Disease Control and Prevention (CDC) has not strain-typed any California specimens to date.
- No influenza-associated deaths were reported during Week 42.
- No cases of novel influenza have been detected in California to date.

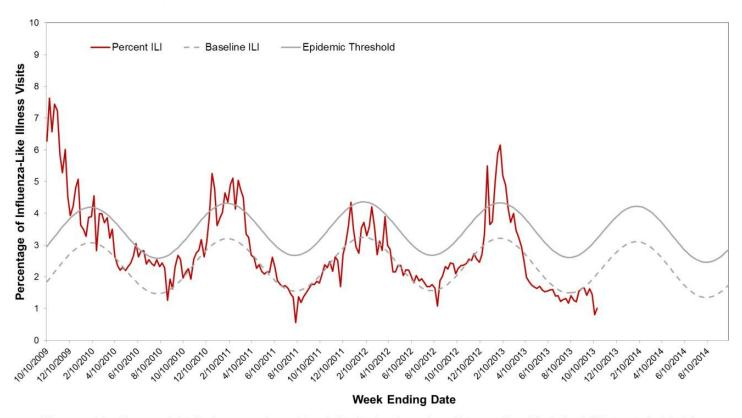
## **A. Syndromic Surveillance Update**

## 1. CDC Influenza Sentinel Providers

A total of 70 enrolled sentinel providers have reported data for Week 42, compared to an average of 108 providers reporting for each of the previous weeks. Based on available data, the percentage of visits for ILI in Week 42 (1.0%) was below the epidemic threshold (3.2%) (Figure 1).

<sup>\*</sup>For the Centers for Disease Control and Prevention (CDC) definitions of influenza geographic distribution, please go to the <a href="CDC">CDC</a> Influenza page (http://www.cdc.gov/flu/weekly/overview.htm).

Figure 1. Percentage of Influenza-like Illness Visits Among Patients Seen by California Sentinel Providers, 2009–2014

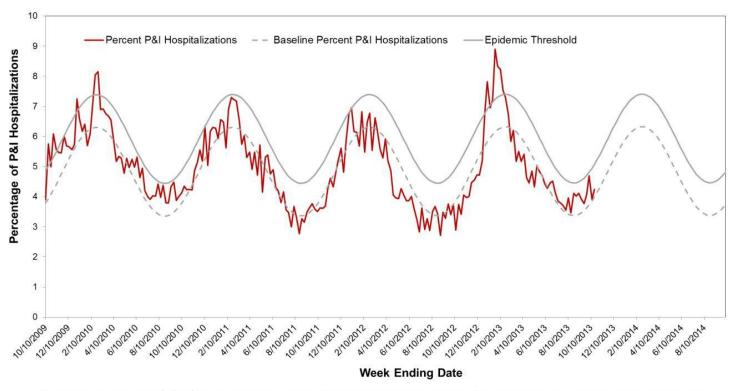


The seasonal baseline was calculated using a regression model applied to data from the previous eight years. The epidemic threshold is two standard deviations above the seasonal baseline and is the point at which the observed percentage of ILI is significantly higher than would be expected at that time of the year.

# 2. Kaiser Permanente Hospitalization Data

The percentage of hospitalizations for pneumonia and influenza (P&I) in Kaiser Permanente facilities in northern and southern California increased during Week 42 (4.2%), compared to Week 41 (3.9%) (Figure 2). The percentage was below the epidemic threshold (5.1%) during Week 42.

Figure 2. Percentage of P&I Hospitalizations in Kaiser Permanente Northern and Southern California Hospitals, 2009–2014



The seasonal baseline was calculated using a regression model applied to data from the previous six years. The epidemic threshold is two standard deviations above the seasonal baseline and is the point at which the observed percentage of pneumonia and influenza hospitalizations in Kaiser Permanente hospitals in northern California is significantly higher than would be expected at that time of the year.

# **B.** Laboratory Update

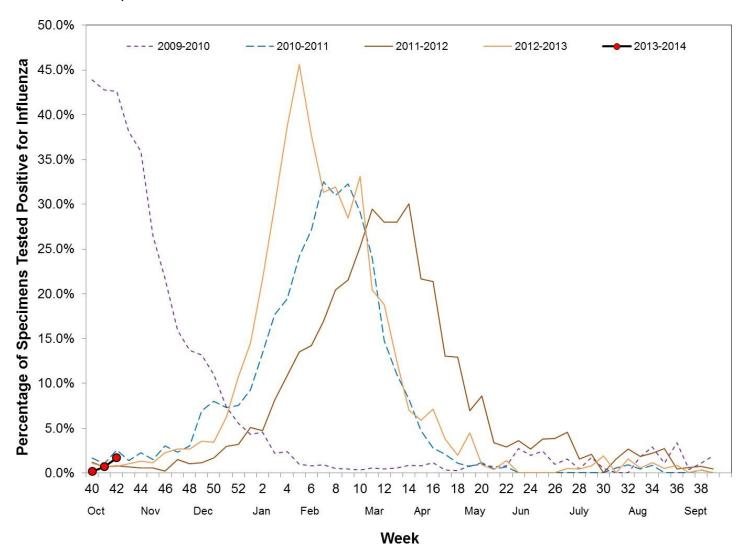
## 1. Respiratory Laboratory Network (RLN) and Sentinel Laboratory Surveillance Results

The percentage of influenza detections in the RLN and sentinel laboratories increased in Week 42 (1.7%, compared to 0.7% in Week 41) (Figure 3). In Week 42, of 707 specimens tested by the RLN and sentinel laboratories, 0 (0.0%) were positive for influenza B and 12 (1.7%) were positive for influenza A. Of the 12 specimens that tested positive for influenza A, 3 (25.0%) were subtyped as seasonal A (H3), 3 (25.0%) were subtyped as 2009 A (H1), and 6 (50.0%) had no further subtyping performed.

To date for the 2013–2014 season, of 2,051 specimens tested, 18 (0.9%) were positive for influenza; of these, 3 (16.7%) were influenza B and 15 (83.3%) were influenza A. Of the 15 specimens that tested positive for influenza A, 6 (40.0%) were subtyped as seasonal A (H3), 3 (20.0%) were subtyped as 2009 A (H1), and 6 (40.0%) had no further subtyping performed. Positive specimens have been detected throughout the state.

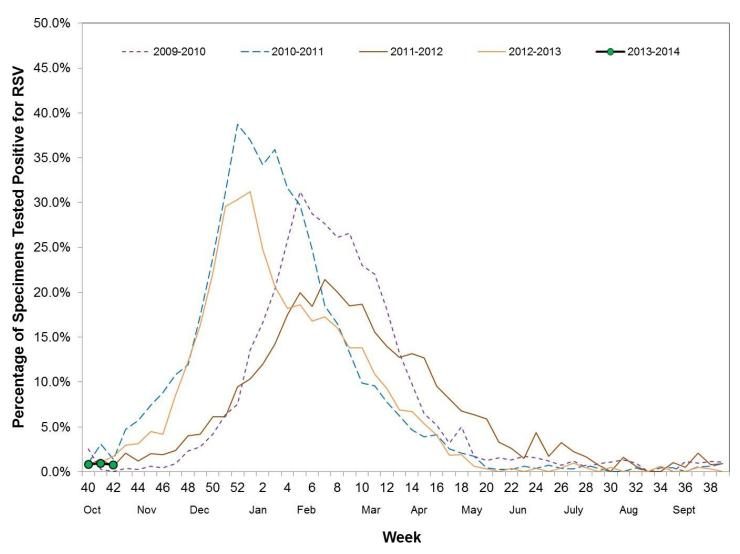
Neither the RLN nor CDPH-VRDL have identified any influenza viruses by polymerase chain reaction (PCR) typing or subtyping that are suggestive of a novel influenza virus.

Figure 3. Percentage of Influenza Detections in Respiratory Laboratory Network and Sentinel Laboratories, 2009–2014



Respiratory syncytial virus (RSV) detections decreased in Week 42 (0.8%, compared to 0.9% in Week 41) (Figure 4).

Figure 4. Percentage of RSV Detections in Respiratory Laboratory Network and Sentinel Laboratories, 2009–2014



# 2. Antiviral Resistance Testing

The CDPH-VRDL has not tested any influenza specimens for antiviral resistance to date during the 2013–2014 influenza season.

## 3. Influenza Virus Strain Characterization

No California specimens have been strain-typed to date during the 2013–2014 influenza season.

# C. Laboratory-confirmed Fatal Case Reports

Currently, as mandated under Section 2500 of the California Code of Regulations, deaths among patients aged 0–64 years with laboratory-confirmed influenza are reportable to CDPH.

CDPH has received no reports of laboratory-confirmed influenza-associated deaths among patients <65 years of age during the 2013–2014 influenza season.

#### D. Influenza-associated Outbreaks

CDPH has received no reports of laboratory-confirmed influenza outbreaks to date during the 2013–2014 influenza season.

For questions regarding influenza surveillance and reporting in California, please email InfluenzaSurveillance@cdph.ca.gov. This account is monitored daily by several epidemiologists.

For more information regarding the different influenza surveillance data sources, please visit the CDPH Influenza Surveillance Program at

https://www.cdph.ca.gov/Programs/CID/DCDC/Pages/Immunization/Flu-Reports.aspx

To obtain additional information regarding influenza, please visit the <u>CDPH influenza website</u> at https://www.cdph.ca.gov/Programs/CID/DCDC/Pages/Immunization/Influenza.aspx.

A copy of the case report form for reporting any laboratory-confirmed influenza case that was either admitted to the ICU or died can be downloaded from the <u>Severe Influenza Case History Form Link</u> at <a href="https://www.cdph.ca.gov/CDPH%20Document%20Library/ControlledForms/cdph9070.pdf">https://www.cdph.ca.gov/CDPH%20Document%20Library/ControlledForms/cdph9070.pdf</a>.