# The Role of Carbapenemase Testing in Clinical Practice

December 6<sup>th</sup>, 2022

**Presented by Webinar\*** 

\*Webinar will be recorded, and a PDF of the slides will be shared with all participants

Erin Epson, MD Healthcare-Associated Infections (HAI) Program Center for Health Care Quality California Department of Public Health



### **Continuing Education**



- The Infectious Disease Association of California (IDAC) is accredited by the Institute for Medical Quality/California Medical Association (IMQ/CMA) to provide continuing medical education for physicians. IDAC takes responsibility for the content, quality, and scientific integrity of this CME activity.
- PHYSICIANS: IDAC designates this educational activity for a maximum of 1.0 AMA PRA Category 1 Credit(s)™ and American Board of Internal Medicine's (ABIM) Maintenance of Certification (MOC) program points for medical knowledge. Physicians should only claim credit commensurate with the extent of their participation in the activity. This credit may also be applied to the CMA Certification in Continuing Medical Education.
- PHARMACISTS: The California Board of Pharmacy accepts coursework which meets the standard of relevance to pharmacy practice and has been approved for AMA PRA Category 1 Credit™. A maximum of 1.0 C.E.U. may be reported.
- NURSES: For the purpose of recertification, the American Nurses Credentialing Center accepts AMA PRA Category 1
   Credits™ issued by organizations accredited by the ACCME. For the purpose of relicensure, the California Board of
   Registered Nursing accepts AMA PRA Category 1. Credits™. A maximum of 1.0 C.E.U. may be reported.



### **CPO** webinar series

- Sep. 29<sup>th</sup>, 2022: Carbapenemase-producing Organisms: Guidance for Reporting and Containment
  - Hosted by CDPH and Los Angeles County DPH
  - Link to <u>slides</u> (PDF)
     (www.cdph.ca.gov/Programs/CHCQ/HAI/CDPH%20Document%20Library/CPO\_ReportingAndPreventionWebinar\_092922.pdf) and recording (youtu.be/dm4I2ooSA4M?t=79)
- Oct. 27<sup>th</sup>, 2022: **Testing for Carbapenemase Production Among Carbapenem-Resistant Organisms: When and How?** 
  - Hosted by Janet Hindler at Los Angeles County DPH
  - Link to <u>slides(PDF)</u>
     (www.cdph.ca.gov/Programs/CHCQ/HAI/CDPH%20Document%20Library/CPO\_webinar\_102722.pdf),
     <u>recording</u> (youtu.be/I6LPBB9EQ8c), and <u>handout</u> (PDF)
     (www.cdph.ca.gov/Programs/CHCQ/HAI/CDPH%20Document%20Library/CRO\_PrimerTests\_for\_Carbapenemases.pdf)



### **Presenters**

### Natalie Medvedeva, MD

Clinical Assistant Professor Stanford University

### Jeffrey Silvers, MD

Medical Director of Pharmacy and Infection Control Sutter Healthcare System

### James A. McKinnell, MD

Associate Professor of Medicine, David Geffen School of Medicine

University of California, Los Angeles

President, Expert Stewardship

Newport Beach, California



### **Objectives**

- Discuss the utility of carbapenemase testing for infection prevention and control
- Describe how carbapenemase testing can be used to inform antibiotic prescribing practices
- Understand how local CPO epidemiology can guide empiric treatment decisions



### Carbapenem-resistant organisms (CRO)

- Gram-negative bacteria, commonly Enterobacterales (CRE), Acinetobacter baumannii (CRAB), Pseudomonas aeruginosa (CRPA)
- Non-carbapenemase-producing
  - Resistant due to the presence of porin loss, efflux pumps, etc.
- Carbapenemase-producing
  - Carbapenemase enzymes often plasmid-mediated; transmissible between species
  - Urgent public health threat due to their ability to spread rapidly among patients, especially in the environment or via the hands and clothing of healthcare workers
  - Lab reportable as of September 2022 Title 17 update



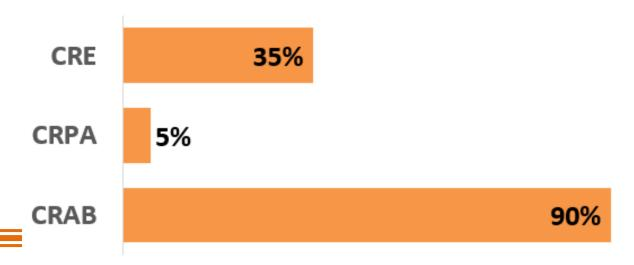
### Carbapenemase-producing organisms (CPO)

- Carbapenemase enzymes fall into three main categories
  - Class A carbapenemases (e.g., KPC, GES)
  - Class B metallo-β-lactamases (e.g., NDM, VIM)
  - Class D oxacillinases (e.g., OXA-48, OXA-23)



### Carbapenemase-producing organisms (CPO)

- Carbapenemase enzymes fall into three main categories
  - Class A carbapenemases (e.g., KPC, GES)
  - Class B metallo-β-lactamases (e.g., NDM, VIM)
  - Class D oxacillinases (e.g., OXA-48, OXA-23)
- Proportion of CRO that produce carbapenemases varies by organism





Source: CDC Antibiotic Resistance & Patient Safety Portal (AR&PSP) AR Lab Network Data (arpsp.cdc.gov/)

### **CPO and Patient Safety**

- Knowing a patient's CPO status can improve infection prevention & control
  - Implement Contact Precautions
    - Molecular tests can rapidly detect carbapenemase genetic material days before traditional AST will flag a CRO
  - Identify potential sources of horizontal transmission
    - Epi-linked patients with the same CPO type may indicate the presence of a cluster/outbreak or contaminated device or product
  - Inform patient cohorting strategies
    - Patients with matching carbapenemases can share room/bathroom
  - Promote <u>antimicrobial stewardship</u>
     (www.cdph.ca.gov/Programs/CHCQ/HAI/Pages/AntimicrobialStewardshipLandingPage.aspx)
    - Right Diagnosis, Drug, Dose, Duration, and De-escalation



### **CRE Treatment Guidelines – IDSA\***

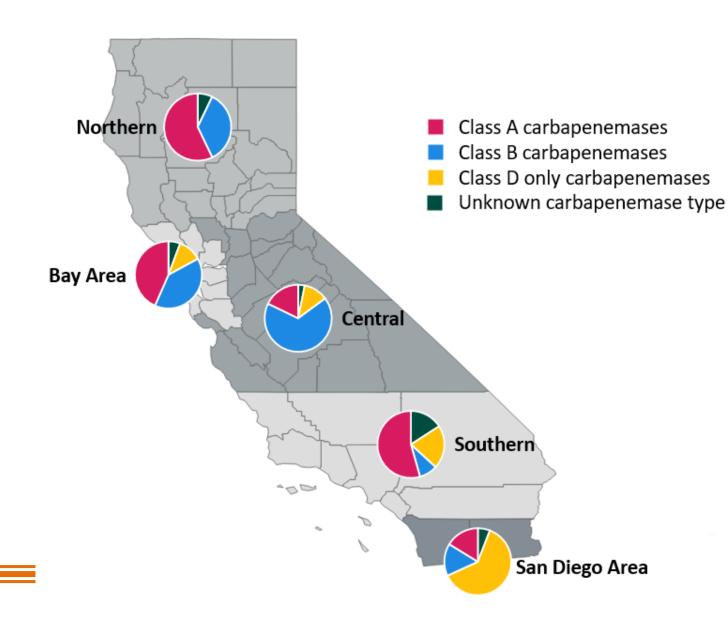
Carbapenemase	Eutopopo	Мокорором	Recommended	Therapy
Test	Ertapenem	Meropenem	1 <sup>st</sup> line	2 <sup>nd</sup> line
Negative or not done	R	S	Extended infusion meropenem	Ceftazidime-avibactam
Negative or not done	R	R	Ceftazidime-avibactam Imipenem-relebactam Meropenem-vaborbactam	Cefiderocol Tigecycline Eravacycline
Class A (KPC)	-	-	Ceftazidime-avibactam Imipenem-relebactam Meropenem-vaborbactam	Cefiderocol Tigecycline Eravacycline
Class B (NDM, VIM, IMP)	-	-	Ceftazidime-avibactam + Aztreonam Cefiderocol	Tigecycline Eravacycline
Class D (OXA-48-like)	-	-	Ceftazidime-avibactam	Cefiderocol Tigecycline Eravacycline

<sup>\*</sup>For infections outside the urinary tract. Adapted from <u>IDSA Antimicrobial Resistant Treatment Guidance: Gram-Negative Bacterial Infections</u> (PDF) (www.idsociety.org/globalassets/idsa/practice-guidelines/amr-guidance/idsa-amr-guidance.pdf) Slide courtesy of Romney M. Humphries, PhD, D(ABMM), Vanderbilt University Medical Center



#### **HEALTHCARE-ASSOCIATED INFECTIONS PROGRAM**

Carbapenemase Prevalence by Region, 2020-2022





### **Carbapenemase Testing**

- Two primary methods to detect carbapenemases producers (CP)
  - Phenotypic tests identify carbapenemase production\* (CP+ or CP-)
  - Molecular tests detect genes that encode for carbapenemase enzymes
- Carbapenemase testing covered in detail by Dr. Romney Humphries in the 10/27/22 webinar
  - Link to <u>slides</u> (PDF)

```
(www.cdph.ca.gov/Programs/CHCQ/HAI/CDPH%20Document%20Library/CPO_webinar_102722.pdf), recording (youtu.be/I6LPBB9EQ8c), and handout (PDF) (www.cdph.ca.gov/Programs/CHCQ/HAI/CDPH%20Document%20Library/CRO_PrimerTests_for_Carbapenem ases.pdf)
```



### **Carbapenemase Testing**

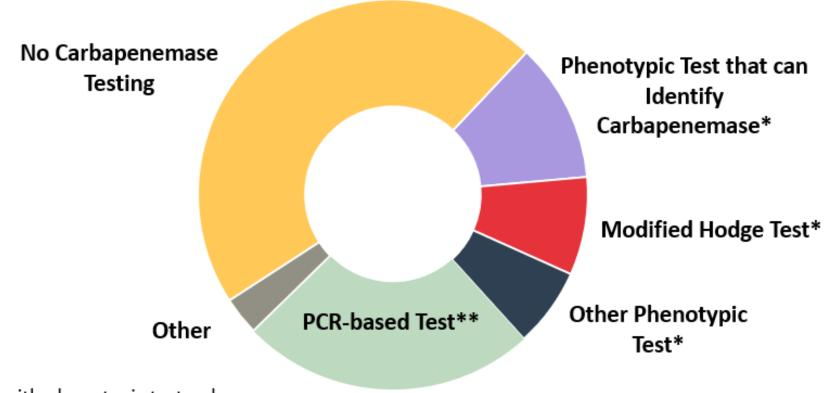
- Two primary methods to detect carbapenemases producers (CP)
  - Phenotypic tests identify carbapenemase production\* (CP+ or CP-)
  - Molecular tests detect genes that encode for carbapenemase enzymes
- Carbapenemase testing covered in detail by Dr. Romney Humphries in the 10/27/22 webinar
  - Link to <u>slides</u> (PDF)

     (www.cdph.ca.gov/Programs/CHCQ/HAI/CDPH%20Document%20Library/CPO\_webinar\_102722.pdf),
     <u>recording</u> (youtu.be/I6LPBB9EQ8c), and <u>handout</u> (PDF)
     (www.cdph.ca.gov/Programs/CHCQ/HAI/CDPH%20Document%20Library/CRO\_PrimerTests\_for\_Carbapenem ases.pdf
    - → Many public health labs in California perform phenotypic and molecular carbapenemase testing; contact your local health department to learn more about submission criteria

California Department of PublicHealth

<sup>\*</sup>Some phenotypic tests can be used to determine the specific carbapenemase type or Ambler Class

# Access to Carbapenemase Testing Among 380 Short Stay & Long-Term Acute Care Hospitals, NHSN 2021



<sup>\*</sup>Facilities report using a lab with phenotypic test only



Source: NHSN Annual Survey, 2021 (PDF) (www.cdc.gov/nhsn/forms/57.103\_pshospsurv\_blank.pdf)

<sup>\*\*</sup>Facilities report using a lab with PCR and/or a commercial molecular test

### **Carbapenemase Testing Recommendations**

- Patient characteristics
  - Patients at high risk of acquiring a CPO, see <u>CDPH CRE Quicksheet</u> (PDF)
     (www.cdph.ca.gov/Programs/CHCQ/HAI/CDPH%20Document%20Library/CRE\_QuicksheetOct2019.pdf)
- Microbiological characteristics
  - Any CRE identified using old carbapenem breakpoints\*
  - Isolates from sterile sites (e.g., blood)
  - Pan-nonsusceptible Gram-negative bacteria (I or R to all antibiotics tested)
  - A. baumannii resistant to >1 carbapenem
  - *P. aeruginosa* resistant to >1 carbapenem <u>and</u> either I or R to cefepime, ceftazidime, or ceftolozane-tazobactam



# Carbapenemase testing: A clinical experience

Natalie Medvedeva, MD Clinical Assistant Professor Stanford University

# Resistance Mechanisms

 Bacteria harbor diverse and often greater than one mechanism of resistance

- Enzyme-mediated:
  - Beta-lactamases, including carbapenemases: enzymes which mediate antibiotic inactivation

Many carbapenemases are mediated by genes located on mobile genetic elements 
transferrable between bacteria

- Other mechanisms:
  - Efflux pumps
  - Porin mutations
  - Target site modification

Bacteria can harbor more than 1 mechanism!

NDM	Positive
OXA-48-LIKE	Positive

# **CDC** Definitions

- CDC's 2015 definition for CRE changed to have higher sensitivity for detection
- Carbapenemase identification via molecular testing then allows for enhanced specificity of detection

### 2012 CRE Definition:

- Nonsusceptibility to imipenem, meropenem or doripenem
- AND resistance to all third-generation cephalosporins

### 2015 CRE Definition:

 Resistance to any carbapenem



# Case #1: A 36-year-old female presents with a post-surgical wound which grows:

Susceptibility

op control			
	Enterobact	Enterobacter cloacae complex	
	MIC	MIC (Preliminary)	
Amikacin	<=2 ug/mL	Susceptible *	
Amoxicillin/Clavulanic Acid	>=32 ug/mL	Resistant	
ASP InBasket trigger	100 ug/mL	Don't Send *	
Cefoxitin	>=64 ug/mL	Resistant	
Ceftazidime	16 ug/mL	Resistant	
Ceftriaxone	>=64 ug/mL	Resistant	
Ciprofloxacin	<=0.25 ug/mL	Susceptible <sup>1</sup>	
Ertapenem	4 ug/mL	Resistant *	
Gentamicin	<=1 ug/mL	Susceptible	
Levofloxacin	<=0.12 ug/mL	Susceptible	
Meropenem	<=0.25 ug/mL	Susceptible *	
Piperacillin/Tazobactam	32 ug/mL	Intermediate	
Tetracycline	4 ug/mL	Susceptible	
Tobramycin	<=1 ug/mL	Susceptible	
Trimethoprim/Sulfamethoxazole.	<=20 ug/mL	Susceptible	

# Case #1: A 36-year-old female presents with a post-surgical wound which grows the following

Carbapenemase not detected

CRE but not CPO

		Enterobacter cloacae complex	
	MIC	(Preliminary)	
Amikacin	<=2 ug/mL	Susceptible *	
Amoxicillin/Clavulanic Acid	>=32 ug/mL	Resistant	
ASP InBasket trigger	100 ug/mL	Don't Send *	
Cefoxitin	>=64 ug/mL	Resistant	
Ceftazidime	16 ug/mL	Resistant	
Ceftriaxone	>=64 ug/mL	Resistant	
Ciprofloxacin	<=0.25 ug/mL	Susceptible <sup>1</sup>	
Ertapenem	4 ug/mL	Resistant *	
Gentamicin	<=1 ug/mL	Susceptible	
Levofloxacin	<=0.12 ug/mL	Susceptible	
Meropenem	<=0.25 ug/mL	Susceptible *	
Piperacillin/Tazobactam	32 ug/mL	Intermediate	
Tetracycline	4 ug/mL	Susceptible	
Tobramycin	<=1 ug/mL	Susceptible	
Trimethoprim/Sulfamethoxazole.	<=20 ug/mL	Susceptible	

Case #2: 54 yearold male presents with fever and hypotension. Blood cultures grow:

	Esc	herichia coli
		MIC
Amikacin	>32 mcg/mL	Resistant
Amox + clavulanate	>16 mcg/mL	Resistant
Amp/sulbactam	>16 mcg/mL	Resistant
Ampicillin	>16 mcg/mL	Resistant
Aztreonam	>16 mcg/mL	Resistant <sup>1</sup>
Cefazolin	>16 mcg/mL	Resistant <sup>2</sup>
Cefepime	>16 mcg/mL	Resistant <sup>3</sup>
Cefotax/clavulanate	>4 mcg/mL *	
Cefotaxime	>32 mcg/mL	Resistant *
Cefoxitin	>16 mcg/mL	Resistant <sup>4</sup>
Ceftazidime	>16 mcg/mL	Resistant <sup>1</sup>
Ceftriaxone	>32 mcg/mL	Resistant <sup>5</sup>
Cefuroxime	>16 mcg/mL	Resistant <sup>6</sup>
Ciprofloxacin	>2 mcg/mL	Resistant <sup>7</sup>
rtapenem	>1 mcg/mL	Resistant <sup>5</sup>
Gentamicin	>8 mcg/mL	Resistant
mipenem	>8 mcg/mL	Resistant <sup>1</sup>
.evofloxacin	2 mcg/mL	Resistant <sup>7</sup>
Meropenem	>8 mcg/mL	Resistant 1

- Patient is started on ceftazidime-avibactam
- Molecular testing results positive for presence of NDM
- How do you change management?

# Not all **carbapenemases** are the same! Different spectrum of activity

Similarly, new **beta-lactam/beta-lactamase inhibitors** have their own spectrum of activity



# Treatment of metallocarbapenemases

- Metallocarbapenemases retain susceptibility to aztreonam
- But, bacteria can harbor other beta-lactamases which inactive aztreonam (ex. ESBL)
- Avibactam retains activity against these other enzymes

	Esche	Escherichia coli	
		MIC	
Amikacin	>32 mcg/mL	Resistant	
Amox + clavulanate	>16 mcg/mL	Resistant	
Amp/sulbactam	>16 mcg/mL	Resistant	
Ampicillin	> 16 mcg/mL	Resistant	
Aztreonam	>16 mcg/mL	Resistant	
Cefazolin	> 16 mcg/mL	Resistant <sup>2</sup>	
Cefepime	>16 mcg/mL	Resistant <sup>3</sup>	
Cefotax/clavulanate	>4 mcg/mL *		
Cefotaxime	>32 mcg/mL	Resistant *	
Cefoxitin	>16 mcg/mL	Resistant <sup>4</sup>	
Ceftazidime	>16 mcg/mL	Resistant <sup>1</sup>	

Ceftazidime/avibactam + aztreonam is then one option for treatment



### Cefiderocol

- Siderophore cephalosporin
  - Part of the antibiotic binds iron which enhances uptake into bacterial cell
  - Overcomes resistance mechanisms involving porin mutations and efflux pumps
  - Stable against all classes of carbapenemases, including metallocarbapenemases
- Additional activity against Acinetobacter and Stenotrophomonas maltophilia



# Type of carbapenemase impacts therapy

### Serine carbapenemases

### KPC

- Ceftazidime-avibactam
- Meropenemvaborbactam
- Imipenem-relebactam

### • OXA-48-like:

- Ceftazidime-avibactam
- Cefiderocol

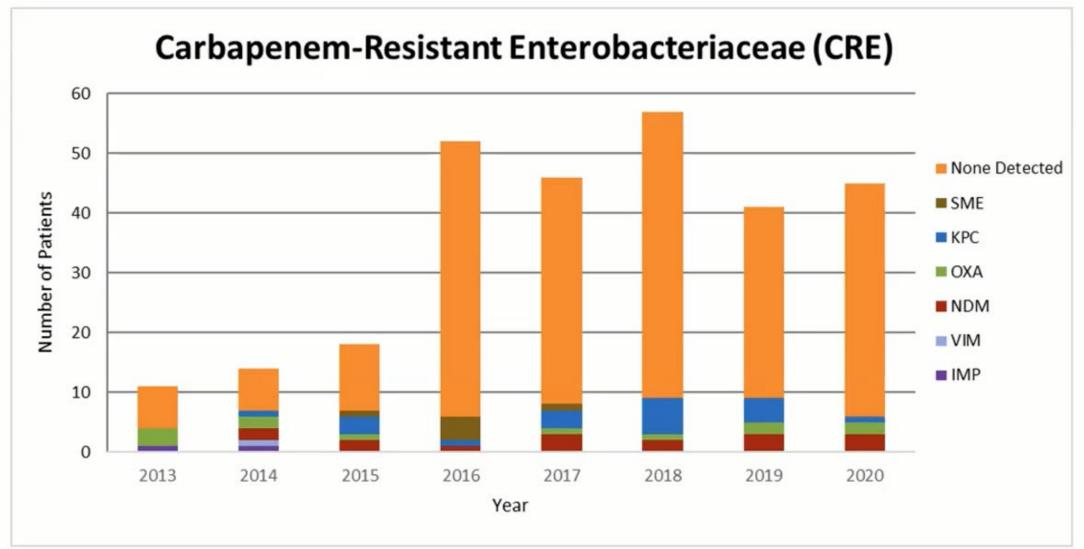
### Metallocarbapenemases

### NDM

- Ceftazidimeavibactam + aztreonam
- Cefiderocol



# Stanford Experience





# Case #3

- A 65-year-old has been in the ICU and intubated for 14 days
- He is afebrile, but noted to have increased respiratory secretions. Chest x-ray is normal and unchanged.
- Respiratory culture is sent growing Klebsiella pneumoniae, resistant to Meropenem. Gene testing is positive for KPC.

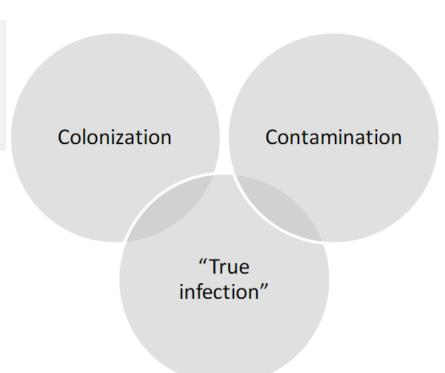
Primary team is asking for treatment options. What are your recommendations?



# Antimicrobial stewardship: Verify the indication for antibiotics

Even in the setting of MDROs, microbiology results can represent....

Commensal bacteria colonize body sites without causing actual infection



Exogenous microorganisms unintentionally introduced into a clinical specimen

Contact infection prevention, but no antibiotic therapy is needed Reserve antimicrobials for when they are truly needed!



# Jeffrey Silvers MD

Medical Director of Pharmacy & Infection Control, Sutter Health



# CARBAPENEMASE TESTING FOR INFECTION CONTROL



#### Acinetobacter baumannii CAHAN May 2021

(www.cdph.ca.gov/Programs/CHCQ/HAI/Pages/CAHAN.aspx)

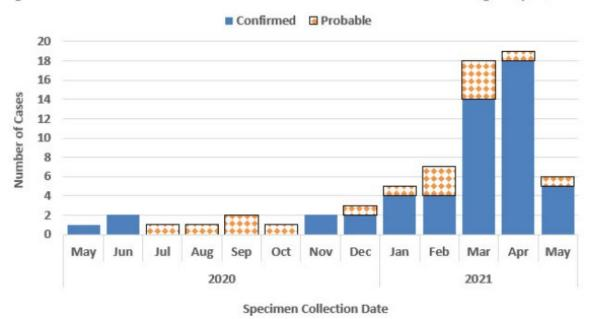


Figure 1. Confirmed and Probable NDM CRAB Cases Identified in California through May 10, 2021

- Regional Outbreak in Northern California involving acute care hospitals, SNF, and LTACH
- 79% OXA-23
- 85% NDM



# CP-CRAB Outbreak Stanislaus County

Most patients were from Stanislaus County

Involved contiguous and non-contiguous counties

Large Sutter Health hospital initially seeing majority of identified patients

Worked with CDPH and LHD on identification and interfacility transfers

Involvement of quality, infection prevention, infectious diseases, risk and pharmacy

Worked with Sutter Health laboratory to establish process for CP testing



# CP-CRAB Outbreak Stanislaus County

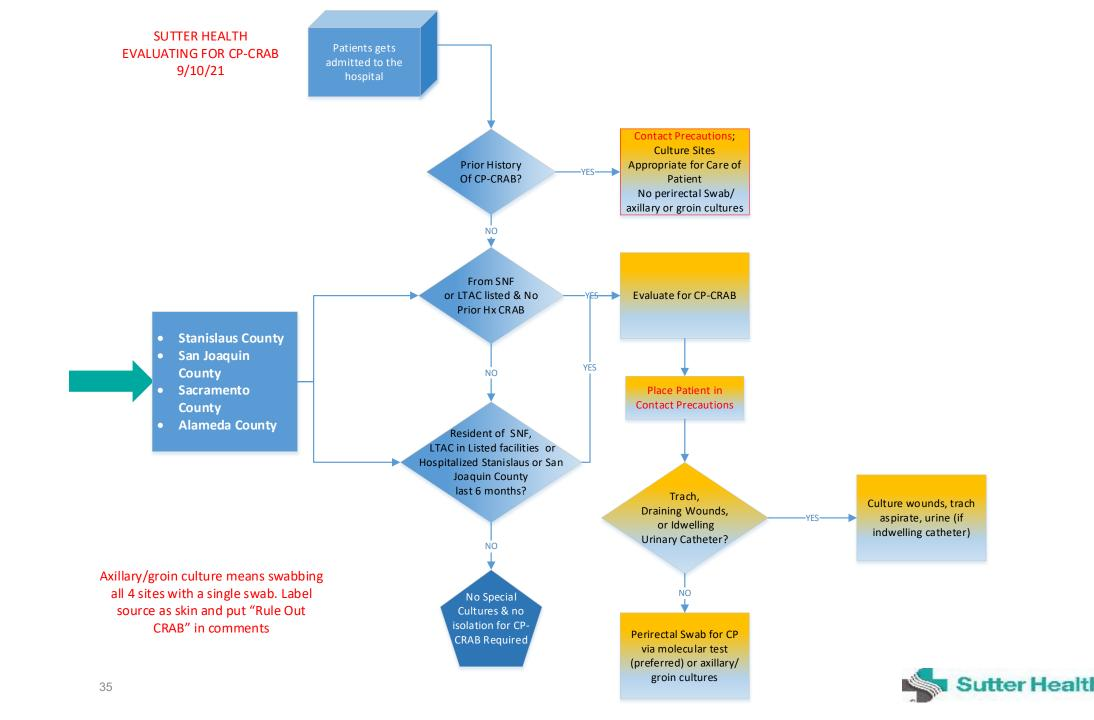
System-wide screening process established

- Identify
- Isolate
- Inform

Patients transferred to counties more than 100 miles away

Many locations were in areas serviced by Sutter Health

Facilities worked with LHD in receiving counties



# CP-CRAB Outbreak Stanislaus County



Coordination between CDPH, LHD, and Sutter Health led to control of outbreak.



Major Thank You to everyone that helped.



### LOCAL EPIDEMIOLOGY

### Know your patient population

- SNF
- LTACH
- Sub-Acute

#### Any known outbreaks

- Past or Present
- Involvement of health department for mitigation
- · Ongoing facility screening

### Organisms

- Ambler Class
- Non-CP CRO
- Known Resistance Patterns



#### **Examples of Empiric Therapy**

#### CP Enterobacterales

- Ceftazidime/avibactam
- If commonly used in community, consider Imipenem/relebactam or cefiderocol
- Add aztreonam if NDM likely

**CP-CRAB** 

- High dose ampicillin/sulbactam plus
  - Minocycline or tigecycline
- Cefiderocol plus
  - high-dose ampicillin/sulbactam, minocycline or tigecycline

Non-CPPA

Ceftolozane/tazobactam



Prior CPO Does Not Always Mean Cover for a CPO

## CPO STEWARDSHIP



## Do You Always Need to Cover for a Prior CPO?

If a patient no longer has evidence of a CPO, empiric antibiotics might not need to include coverage for the prior CPO

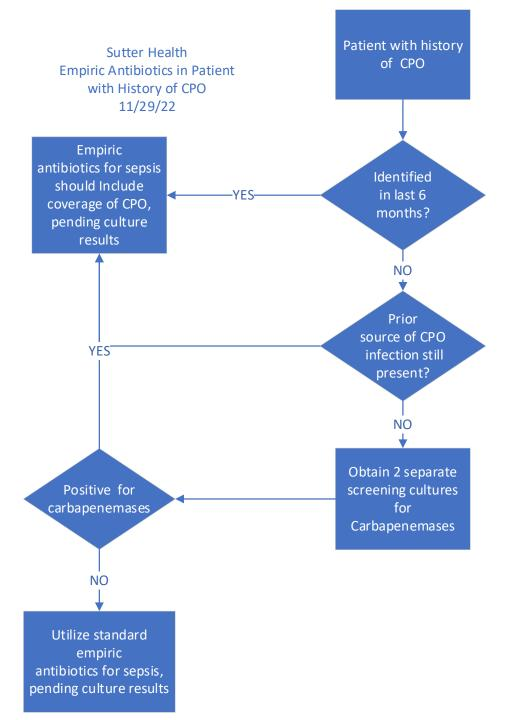
No Specific Written Guidance

Prior CPO identified in prior 6 months

Treat as CPO still present

More than 6 months use we have an algorithm being developed







## Value of Carbapenemase Testing in Empiric Antimicrobial Selection

James A. McKinnell, M. D.

Associate Professor of Medicine

Harbor-UCLA Medical Center

David Geffen School of Medicine, UCLA

Infectious Disease Specialist

Milefchik-Rand Medical Group

**Torrance Memorial Medical Center** 

#### Disclosures

- I have served as a consultant for Thermo Fisher
- I am on the Speaker's Bureau for Abbvie
- I am the president of Expert Stewardship
- The opinions presented here today are my own and do not reflect those of the California Department of Public Health, the Infectious Disease Association of California, or the Orange County Healthcare Association.

## Objectives

- Discuss challenging cases from a clinical and laboratory perspective
- Understand how accurate antimicrobial testing and carbapenemase resistance mechanism testing can improve patient outcomes and identify potential costsaving alternative therapeutic options

#### Case Presentation

- The following descriptions are of a real cases that I or my colleagues have managed
- I will discuss use of antibiotics that may not follow FDA approved indications, but do follow generally accepted clinical practice
- Identifying information has been changed

#### Lucy

65 year old female

PMH: COPD, Bronchiectasis, Diastolic CHF, Recurrent Pneumonia (prior pathogen history unknown)

- 2 Months: Admitted OSH for pneumonia transferred to LTAC, prior antimicrobial therapy unknown
- 2 Weeks: Transferred to SNF
- 2 Days: Cough and Sputum
- 2 Hours: Fever and SOB. Immediately intubated

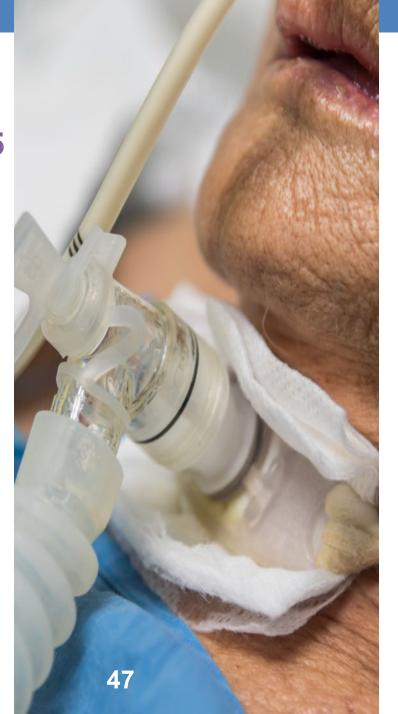


#### Lucy: Admission Exam

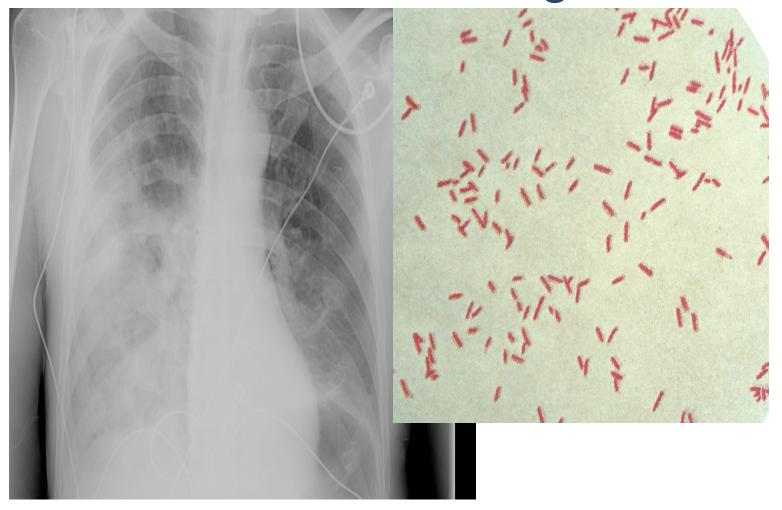
T: 101.2 RR: 22 BP: 104/62 HR: 125 FiO2: 92%

- Intubated, Sedated
- Frail with slight temporal wasting
- JVD was Flat
- Tachycardic, No MRG
- RLL Rhonchi
- Decreased muscle mass
- No Skin Rash
- PEEP of 8 cm H2O and 80% FiO2
- Currently on norepinephrine at 6 mcg/min

 Labs: WBC: 13K, GFR>80, LFTs WNL



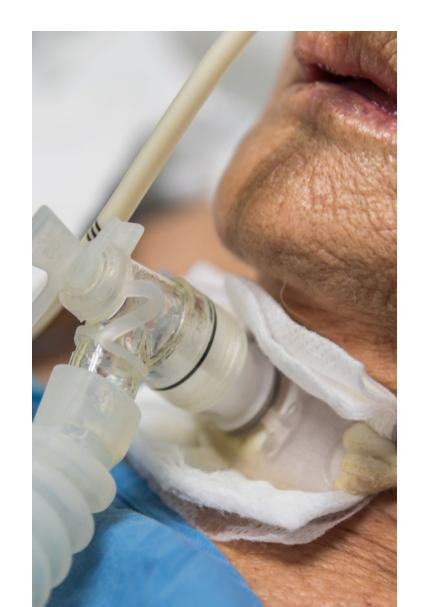
### RLL Pneumonia Gram-Negative Rods



X-Ray Image courtesy of James McKinnell, MD case files Gram Stain image: CDC Public Health Image Library

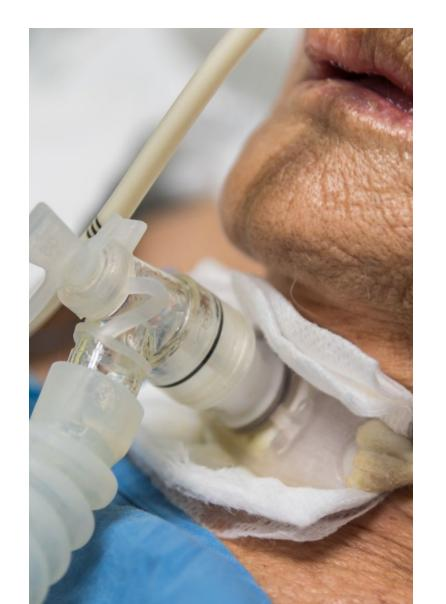
### Lucy Assessment and Plan

What is this clinical syndrome?

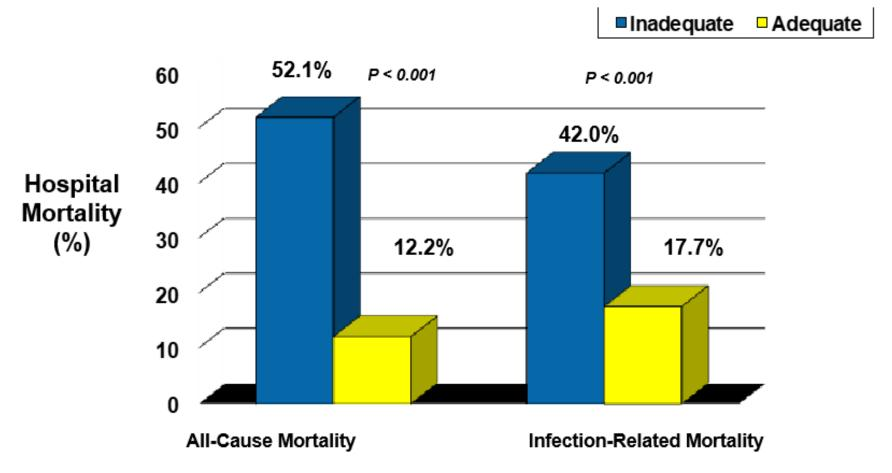


#### Lucy Assessment and Plan

 65 yo with SEPSIS, RLL pneumonia due Gram-negative rods, respiratory failure, retained organ function on vasopressor therapy.

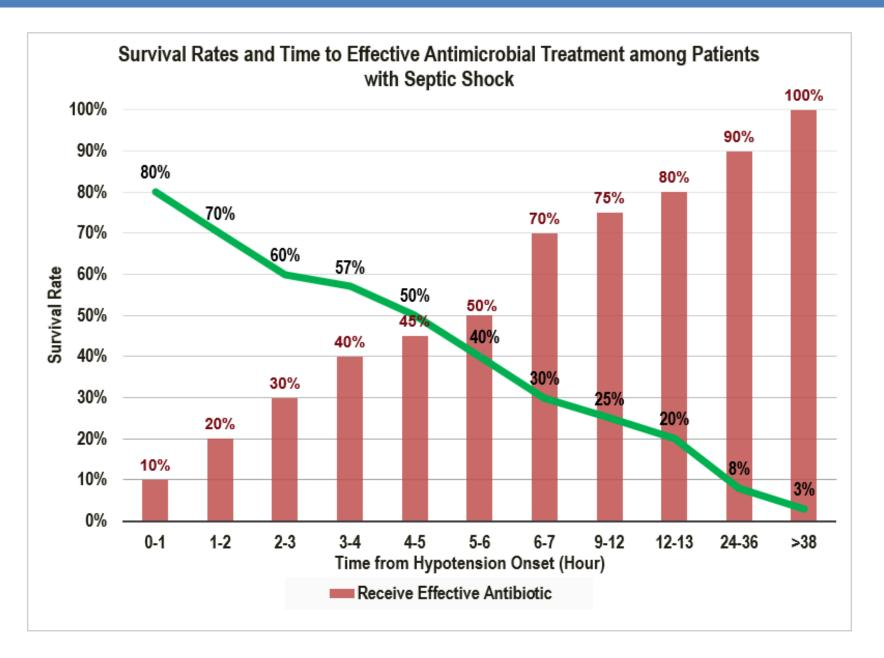


#### Inadequate antimicrobial therapy associated with higher mortality



Prospective study (n=2000: 655 with infections) 25% of patients received inadequate treatment

Kollef MH., et al. *Chest.* 1999;115:462-474.



Kumar A, et al. Crit Care Med 2006; 1589-1596, Kollef MH., et al. Chest. 1999;115:462-474.

#### Beta-Lactams and Escalation of Therapy

**Novel BLIs** 

Ceftazidime/Avibacatam,

Novel Cephalosporin

Cefiderocol

Ceftolozane/Tazobactam

Meropenem/Vaborbactam,

Imipenem/Relebactam

Carbapenems

Meropenem, Imipenem, Ertapenem

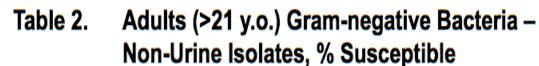
Traditional Pseudomonal Agents

Piperacillin/Tazobactam, Cefepime,

Ceftazidime

**Community Agents** 

Ceftriaxone, Ampicillin/Sulbactam

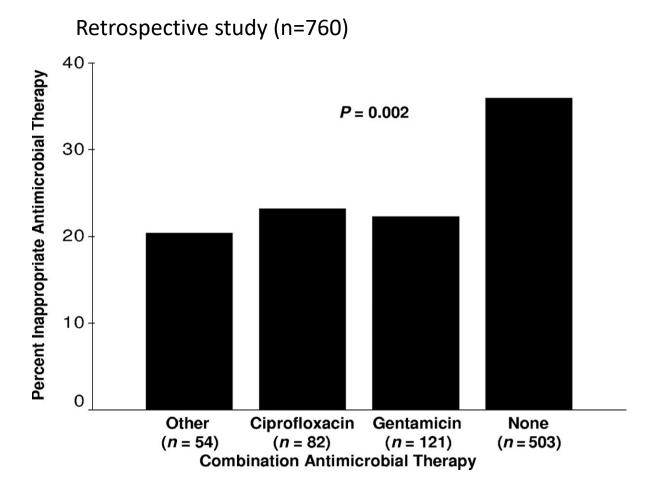




		Penicillins		Cephalosporins			Carbapenems			Aminoglycosides			Fluoro- quinolone	Oth	er		
Organism	No. Isolates	Ampicillin <sup>6</sup>	Ampicillin- Sulbactam <sup>6</sup>	Piperacillin- tazobactam	Cefazolin	Cefepime	Ceftazidime	Ceftriaxone <sup>1</sup>	Ertapenem	Imipenem	Meropenem	Amikacin	Gentamicin	Tobramycin	Ciprofloxacin	Trimethoprim- sulfamethoxazole	Colistin <sup>7</sup>
Citrobacter freundii	37	R <sup>2</sup>	R	76	R	89	_4	_4	97	99	99	99	89	92	92	81	99
Enterobacter aerogenes	94	R	R	88	R	98	_4	_4	99	97	99	99	99	99	99	98	98
Enterobacter cloacae	209	R	R	81	R	92	<b>—</b> 4	<b>-</b> <sup>4</sup>	89	99	99	99	99	99	98	94	85
Escherichia coli	752	41	50	94	59	84	83	79	99	99	99	99	82	85	63	60	99
Klebsiella oxytoca	121	R	64	89	23	95	95	87	98	98	98	99	96	96	94	91	99
Klebsiella pneumoniae	399	R	70	87	71	86	85	84	93	94	94	98	92	88	85	81	97
Morganella morganii	60	R	R	97	R	99	_4	<b>-</b> 4	97	_	98	99	87	98	82	68	R
Proteus mirabilis	197	67	80	99	25	95	97	87	99	_	99	99	90	94	68	67	R
Serratia marcescens	127	R	R	96	R	96	_4	_4	97	94	96	99	99	96	93	98	R
Acinetobacter baumannii	62	R	62	53	R	58	58	_	R	62	60	67	60	66	56	60	95
Pseudomonas aeruginosa	738	R	R	84	R	88	87	R	R	81	85	96	91	94	78	R	99
Stenotrophomonas maltophilia	84	R	R	R	R	_	30	R	R	R		R	R	R	_	99	70
Burkholderia cepacia complex	12 <sup>5</sup>	R	R	R	R	R	27	R	R	R	18	R	R	R	36	64	R

<sup>&</sup>lt;sup>1</sup> Cefotaxime and ceftriaxone have comparable activity against Enterobacteriaceae.

Empiric combination therapy is associated with higher rates of early, appropriate therapy for patients with sepsis due to Gram-negatives



Micek S T et al. Antimicrob. Agents Chemother. 2010;54:1742-1748

## Adjunctive Agents

AG Plazomicin, Amikacin, Tobramycin, Gentamicin

Ciprofloxacin, Levofloxacin, Moxifloxacin

Colistin Colistin/Polymixin

Tetracycline Tigecycline, Eravacycline

#### **Combination Antibiogram from UCLA**

Information provided for two-drug combination does NOT imply synergism, antagonism or likely activity in vivo; 1142 patients, includes the most resistant

	Amikacin (97) <sup>1</sup>	Gentamicin (92)	Tobramycin (95)	Ciprofloxacin (80)
Cefepime (90)	992	97	97	95
Meropenem (87)	98	96	97	92
Piperacillin- tazobactam (86)	99	97	97	93
Ciprofloxacin (80)	98	95	96	-

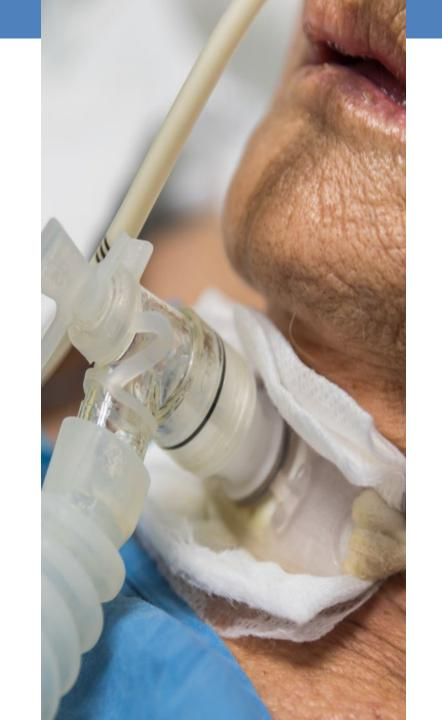
<sup>\*</sup>Includes pediatrics and adults

- 1. Percent susceptible for individual drug in parenthesis
- 2. Percent susceptible for either or both drugs (eg, %S to amikacin and/or cefepime Adapted from antibiogram data source: UCLA Health Infectious Disease

## **GNR: Meropenem/Tobramycin**

#### **Assessment and Plan**

- 65 yo with sepsis, RLL pneumonia, respiratory failure, but retained organ function.
- Meropenem 1 q8 Hours (over 3H)
- Tobramycin 350mg IV q24



#### **ID** Consult

- Lucy is still on ventilator, oxygenation is stable
- Ongoing sputum production
- Pressor Requirements are Stable



## Activity of Older Agents Against CRE from US LTAC Hospitals (January 2014 to March 2015)

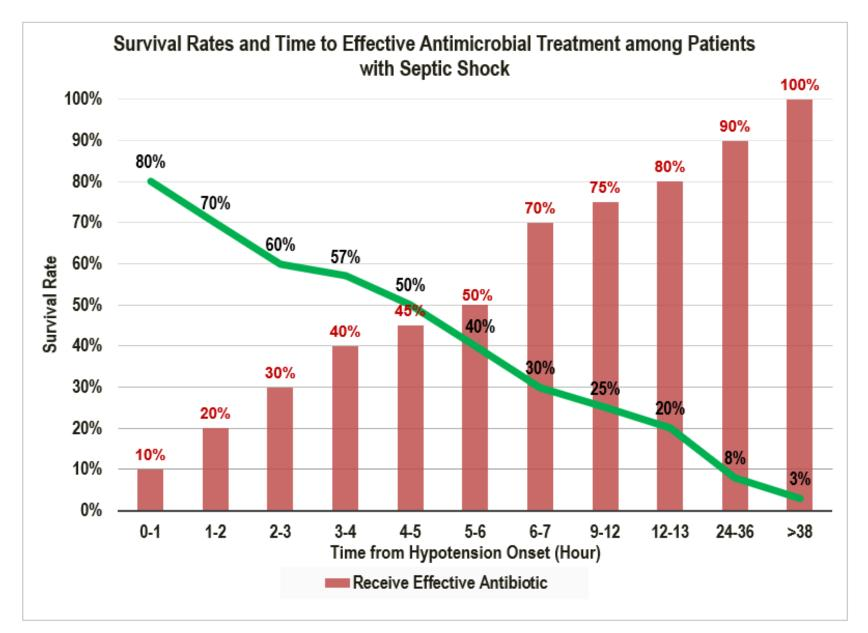
	Klebsiella	Non-susceptible		
Antibiotic	pneumoniae isolates tested (N)	n	%	
Ciprofloxacin	630	620	98%	
Levofloxacin	713	701	98%	
Gentamicin or tobramycin	630	619	98%	
Amikacin	885	587	66%	
Colistin or polymyxin B	690	111	16%	
Tigecycline	439	26	6%	

## **GNR:** Meropenem/<del>Tobramycin</del>

#### **ID** Consult

- Lucy is still on ventilator, oxygenation is stable
- Ongoing sputum production
- Pressor Requirements are Stable
- Now What?





Kumar A, et al. *Crit Care Med* 2006; 1589-1596, Kollef MH., et al. *Chest.* 1999;115:462-474.

## Activity of Older Agents Against CRE from US LTAC Hospitals (January 2014 to March 2015)

	Klebsiella	Non-susceptible		
Antibiotic	pneumoniae isolates tested (N)	n	%	
Ciprofloxacin	630	620	98%	
Levofloxacin	713	701	98%	
Gentamicin or tobramycin	630	619	98%	
Amikacin	885	587	66%	
Colistin or polymyxin B	690	111	16%	
Tigecycline	439	26	6%	

Tigecycline has a black box warning from FDA for increased mortality in severe infections!!

Han, J et al. CID, 2017.

Clinical Infectious Diseases









#### Colistin Versus Ceftazidime-Avibactam in the Treatment of Infections Due to Carbapenem-Resistant Enterobacteriaceae

David van Duin, Judith J. Lok, Michelle Earley, Eric Cober, Sandra S. Richter, Federico Perez, Robert A. Salata, Robert C. Kalayjian, Richard R. Watkins, Yohei Doi, Keith S. Kaye, Vance G. Fowler Jr, 2,13 David L. Paterson, Robert A. Bonomo, So,15,16 and Scott Evans; for the Antibacterial Resistance Leadership Group

- Ceftazidime-Avibactam 9% Mortality
- Colistin 32% Mortality
- "Uniform Superiority of Ceftazidime-Avibactam"
- LIMITATION: Small <140 patients Observational Study</li>

## Evidence to improve the treatment of infections caused by carbapenem-resistant Gram-negative bacteria

- "The high patient mortality rate (44% at 28 days)... is sobering considering that infection with bacteria susceptible to colistin was a criterion for inclusion and that colistin dosing was carefully controlled but is not surprising."
- "...low Charlson and SOFA scores..."
- "...colistin, either as monotherapy or combined with a carbapenem, is not that effective."

#### Beta-Lactams and Escalation of Therapy

**Novel BLIs** 

Ceftazidime/Avibacatam,

Novel Cephalosporin

Cefiderocol

Ceftolozane/Tazobactam

Meropenem/Vaborbactam,

Imipenem/Relebactam

Carbapenems

Meropenem, Imipenem, Ertapenem

Traditional Pseudomonal Agents

Piperacillin/Tazobactam, Cefepime,

**Ceftazidime** 

Community Agents

Ceftriaxone, Ampicillin/Sulbactam

## Adjunctive Agents

AG Plazomicin, Amikacin, Tobramycin, Gentamicin

Ciprofloxacin, Levofloxacin, Moxifloxacin

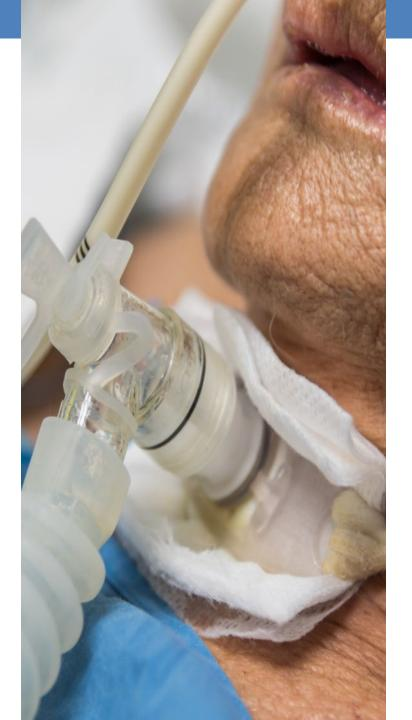
Colistin Colistin/Polymixin

Tetracycline Tigecycline, Eravacycline

#### **ID** Consult

- Lucy is still on Ventilator,
   Oxygenation is Stable
- Pressor Requirements are Stable
- Now What?
- Recommendation for Novel BLI or Novel Cephalosporin

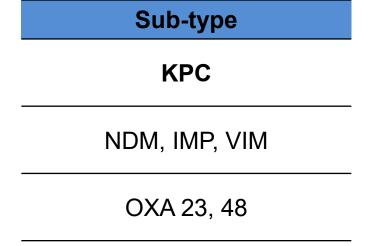
• \$1,000/day!!!

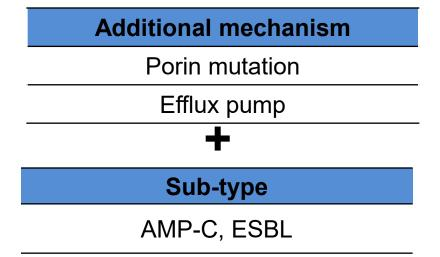


#### Two Forms of Carbapenem-Resistant Enterobacteriaceae

Carbapenemase producing (CP-CRE)

Non-carbapenemase producing (Non-CP-CRE)





KPC=*K. pneumoniae* carbapenemase, NDM=New Delhi metallo-betalactamase, IMP=Imipenemase, VIM=Verona integraon-encoded metallo-betalactamase, OXA=oxacilinase

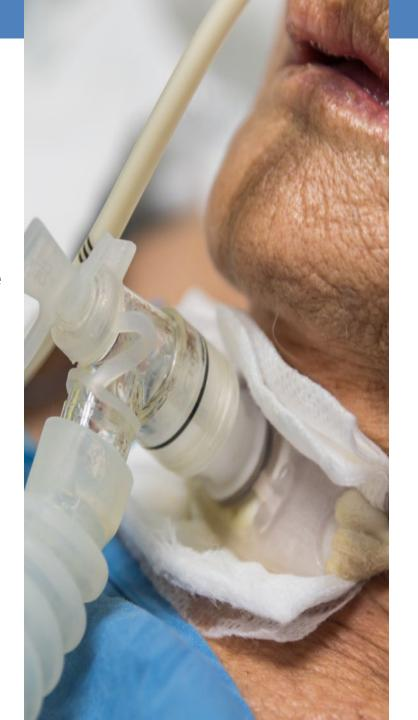
## Novel BL/BLI Not Always the Answer

CP-CRE	Sub-type	Novel BL/BLI		
Carbapenemase	KPC	YES		
Metallo-carbapenemase	NDM, IMP, VIM	NO		
Carbapenemase	OXA 23, 48	Variable		
Non CP-CRE				
Beta-lactamase + additional mechanisms	AMP-C + ESBL Porin mutation Efflux pump	Variable		

#### **ID** Consult

- Lucy is Still on Ventilator,
   Oxygenation is Stable
- Pressor Requirements are Stable
- Now What?
- Cepheid Gene Xpert Carba-R: KPC, NDM, VIM, OXA-48, and IMP not detected
- Recommendation to Continue Meropenem/Tobramycin

Note: Cepheid Gene Xpert is what my hospital uses, this is not a specific product endorsement



#### **ID** Consult

- Lucy is Still on Ventilator, Oxygenation is Stable
- Pressor Requirements are Stable
- Now What?
- Cepheid Gene Xpert Carba-R:
   KPC detected
- Recommendation to Start Expensive Novel Agent

Note: Cepheid Gene Xpert is what my hospital uses, this is not a specific product endorsement

Empiric Antimicrobial Selection is by nature a partial information game with decisions based on patient's prior antimicrobial exposure, healthcare exposure and risk of death.

If the Microbiology Laboratory can Give Me a Peak at The Next Card, I Will Play My Hand Better.

#### Summary

- Dealing with MDRO infections is challenging and complex
- Carbapenemase testing can improve care, particularly for critically ill patients, and may have impact on pharmacy budgets

#### Resources

- <u>CDPH CPO Webpage</u>
   (www.cdph.ca.gov/Programs/CHCQ/HAI/Pages/CRE\_InfectionPreventionStrategies.aspx)
- <u>CDPH CPO Reporting FAQ (PDF)</u>
   (www.cdph.ca.gov/Programs/CHCQ/HAI/CDPH%20Document%20Library/CPOReportingFAQ.pdf)
- <u>CDPH Algorithm for Prioritizing Carbapenemase Testing</u> (PDF)
   (www.cdph.ca.gov/Programs/CHCQ/HAI/CDPH%20Document%20Library/CPTestingPrioritizationAlgorithm.pdf)
- <u>CDPH CPO and C. auris Screening Decision Tree</u> (PDF)
   (www.cdph.ca.gov/Programs/CHCQ/HAI/CDPH%20Document%20Library/Tier2\_Pathogen\_Screening\_Decision\_Tree\_Oct2020.pdf)
- MDL Submission Instructions and Forms
   (www.cdph.ca.gov/Programs/CID/DCDC/Pages/MDLSubmissionInstructionsandForms.aspx)
- MDL Carbapenemase Testing Services FAQ (PDF)
   (www.cdph.ca.gov/Programs/CID/DCDC/CDPH%20Document%20Library/MDL\_Expanded-Carbapenemase\_Testing\_FAQ-Sheet.pdf)
- <u>CDPH California Health Alert Network (CAHAN) AR-related Advisories</u> (www.cdph.ca.gov/Programs/CHCQ/HAI/Pages/CAHAN.aspx)



# Please enter questions and comments into the Q&A

Email HAI Program@cdph.ca.gov for more information about CPO and carbapenemase testing resources

